



SOMERA VSM.60.AAA.05 | MONOCRYSTALLINE SOLAR PV MODULES | 60 CELLS | 285-315 WATT

ALL NEW 60 CELLS MONO SOMERA PRIME 1500V SERIES





Extremely **NARROW POWER BINNING TOLERANCE** of +2.5 Wp to reduce current mismatch loss in single string



Engineered to provide EXCELLENT LOW LIGHT and LONGER WAVELENGTH RESPONSE



EXTREMELY RELIABLE PRODUCT

suiting harsh environment conditions withstanding 2400Pa Wind load, 5400Pa Snow load and Dynamic Wind load



Using highly efficient **PASSIVATED EMITTER REAR CONTACT TECHNOLOGY** (PERC) cells



MAXIMUM SYSTEM VOLTAGE INCREASED TO 1500VDC (IEC & UL), increased string length, low BOS cost











QUALITY AND SAFETY

- ◆ 27 years of linear power output warranty **
- Rigorous quality control meeting the highest international standards
- 100% EL tested to ensure micro crack free modules
- Certified for PID resistance
- Certified for salt mist corrosion resistance
 severity VI
- ◆ Certified for ammonia resistance
- ♦ 3rd Party validated PAN file

PRODUCT UNDER CERTIFICATION

APPLICATIONS

- On-grid large scale utility systems
- On-grid rooftop residential and commercial systems
- Off-grid residential systems

VSL/ENG/SC/114-Rev 03 www.vikramsolar.com Email: sales@vikramsolar.com

TECHNICAL DATA

SOMERA PRIME 1500V SERIES



THIS DATASHEET IS APPLICABLE FOR: SOMERA VSM.60.AAA.05 (AAA=285-315)

Electrical Data¹ All data refers to STC (AM 1.5, 1000 W/m², 25°C)

Peak Power P _{max} (Wp)	285.0	287.5	290.0	292.5	295.0	297.5	300.0	302.5	305.0	307.5	310.0	312.5	315.0
Maximum Voltage V _{mpp} (V)	32.1	32.2	32.3	32.4	32.5	32.6	32.7	32.8	32.9	33.0	33.1	33.2	33.3
Maximum Current I _{mpp} (A)	8.87	8.93	8.97	9.03	9.08	9.13	9.18	9.23	9.27	9.32	9.37	9.42	9.47
Open Circuit Voltage V_{oc} (V)	39.7	39.8	39.9	40.0	40.1	40.2	40.3	40.4	40.5	40.6	40.7	40.8	40.9
Short Circuit Current I _{sc} (A)	9.35	9.41	9.46	9.52	9.58	9.64	9.68	9.74	9.80	9.86	9.91	9.97	10.02
Module Efficiency η(%)	17.52	17.67	17.83	17.98	18.13	18.29	18.44	18.59	18.75	18.90	19.05	19.21	19.36

1) STC:1000 W/m² irradiance, 25°C cell temperature, AM1.5g spectrum according to EN 60904-3.

Average relative efficiency reduction of 5% at 200 W/m² according to EN 60904-1.

Electrical Parameters at NOCT²

Power (W)	207.0	209.0	211.0	213.0	215.0	216.0	218.0	220.0	222.0	224.0	226.0	227.0	229.0
V@P _{max} (V)	30.3	30.4	30.5	30.6	30.7	30.8	30.9	31.0	31.1	31.2	31.3	31.4	31.5
I@P _{max} (A)	6.88	6.92	6.95	7.00	7.03	7.08	7.12	7.15	7.20	7.23	7.27	7.31	7.35
V _{oc} (V)	38.2	38.3	38.4	38.4	38.6	38.6	38.8	38.8	38.9	39.0	39.1	39.2	39.3
I _{sc} (A)	7.33	7.37	7.42	7.46	7.50	7.55	7.60	7.65	7.68	7.73	7.77	7.82	7.86

Temperature Coefficients (Tc) permissible operating conditions

Tc of Open Circuit Voltage (β)	- 0.28%/°C
Tc of Short Circuit Current (α)	0.057%/°C
Tc of Power (γ)	-0.39%/°C
Maximum System Voltage	1500 V
NOCT	45°C ± 2°C
Temperature Range	-40°C to + 85°C

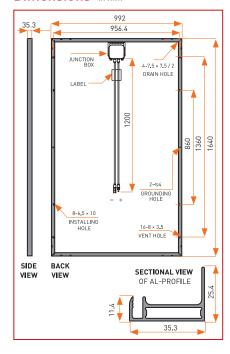
Mechanical Data

Length × Width × Height	1640 × 992 × 36 mm (64.57 × 39.05 × 1.42 inches)			
Weight	18 kg (39.68 lbs)			
Junction Box	IP68/IP67, 3 Bypass diodes			
Cable & Connectors	1200 mm (47.24 inches) length cables, MC4 Compatible/MC4 Connectors			
Application Class	Class A (Safety class II)			
Superstrate	3.2 mm (0.13 inches) high transmission low iron tempered glass, AR coated			
Cells	60, 5BB Monocrystalline solar cells			
Cell Encapsulant	EVA (Ethylene Vinyl Acetate)			
Back Sheet	Composite film			
Frame	Anodized aluminium frame with twin wall profile			
Mechanical Load Test	5400 Pa			
Maximum Series Fuse Rating	15 A			

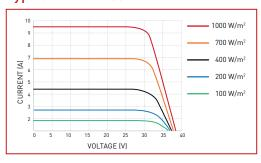
Warranty and Certifications

Product Warranty**	10 years
Performance Warranty**	Linear Power Warranty for 27 years with 3% for 1st year degradation and 0.65% from year 2 to year 27
Approvals and Certificates	IEC 61215 Ed2*, IEC 61730*, IEC 61701, IEC 62716, MCS*, IEC 62804*, CEC (Australia)*, CE*


Dimensions in mm



Typical I-V Curves



Performance Warranty



Packaging Information

Container	40'HC
Pallets/Container	28
Pieces/Container	784

CAUTION: READ SAFETY AND INSTALLATION MANUAL BEFORE USING THE PRODUCT.

Specifications included in this datasheet are subject to change without notice. Electrical data without guarantee. Please confirm your exact requirement with the company representative while placing your order.

